#### KIMBERLY EINMO'S

# **Clever Combo Quilts**

# QUILT PROJECTS


These are Kimberly's original quilts as published in her book, *Clever Combo Quilts*. Plus two bonus quilts that were not included in the book.




Star Chain




Stars and Geese



Solstice



Windblown Stars



Star Flight



Spring Cabin Fever



Glacier Bay



North to Alaska



Ginger and Tea Leaves



Pinwheel Twist



**Bonus:** Twister





**Bonus:** North Woods

# **Star Chain**

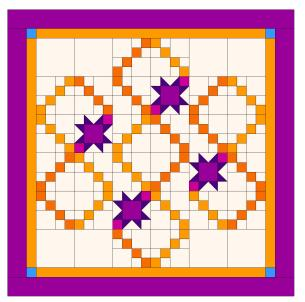
Quilt size: 55" x 55" • Block size: 10" x 10" • Skill level: Skilled Beginner

Original quilt pattern found on page 22 of Kimberly's book, "Clever Combo Quilts." Published by the American Quilter's Society.






Original design



Variation 4



Variation 1




Variation 3


#### **Stars and Geese**

Quilt size: 64" x 64" • Block size: 10" x 10" • Skill level: Skilled Beginner

Original quilt pattern found on page 28 of Kimberly's book, "Clever Combo Quilts." Published by the American Quilter's Society.



Original design



Variation 2



Variation 1

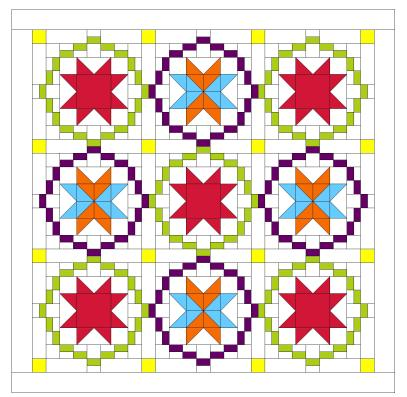


Variation 3


# **Solstice**

Quilt size: 56" x 56" • Block size: 14" x 14" • Skill level: Skilled Beginner

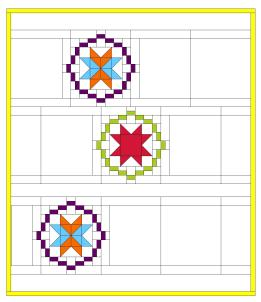
Original quilt pattern found on page 34 of Kimberly's book, "Clever Combo Quilts." Published by the American Quilter's Society.



Original design



Variation 1




Variation 2


## **Windblown Stars**

Quilt size: 65" x 65" • Block size: 10" x 10" • Skill level: Confident Beginner

Original quilt pattern found on page 42 of Kimberly's book, "Clever Combo Quilts." Published by the American Quilter's Society.



Original design



Variation 1





Variation 4

# **Star Flight**

Quilt size: 48" x 48" • Block size: 24" x 24" and 8" x 8" • Skill level: Intermediate

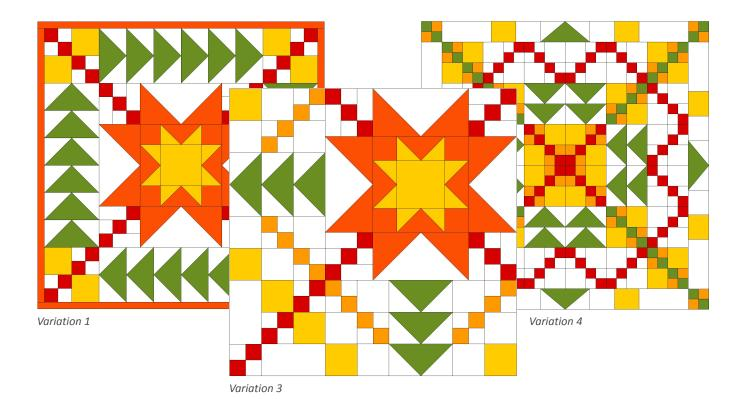
Original quilt pattern found on page 48 of Kimberly's book, "Clever Combo Quilts." Published by the American Quilter's Society.





Original design


Variation 2



# **Spring Cabin Fever**

Quilt size: 46" x 46" • Block size: 20" x 20" and 10" x 10" • Skill level: Intermediate

Original quilt pattern found on page 56 of Kimberly's book, "Clever Combo Quilts." Published by the American Quilter's Society.



Original design



Variation 2


# **Glacier Bay**

Quilt size: 54" x 54" • Block size: 18" x 18" and 9" x 9" • Skill level: Intermediate


 $Original\ quilt\ pattern\ found\ on\ page\ 62\ of\ Kimberly's\ book,\ "Clever\ Combo\ Quilts."\ Published\ by\ the\ American\ Quilter's\ Society.$ 



Original design



Variation 2



Variation 1



Variation 3

## **North to Alaska**

Quilt size: 52" x 52" • Block size: 9" x 9" • Skill level: Intermediate

Original quilt pattern found on page 68 of Kimberly's book, "Clever Combo Quilts." Published by the American Quilter's Society.



Original design




Variation 2

# **Ginger and Tea Leaves**

Quilt size: 68" x 68" • Block size: 9" x 9" • Skill level: Skilled beginner

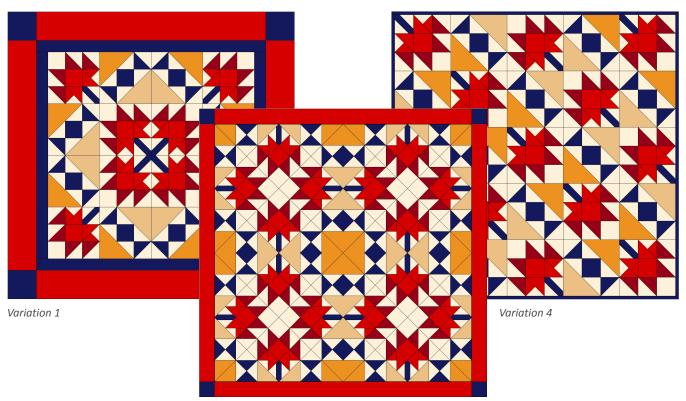
Original quilt pattern found on page 76 of Kimberly's book, "Clever Combo Quilts." Published by the American Quilter's Society.





Original design

Variation 2




Variation 3

## **Pinwheel Twist**

Quilt size: 54" x 54" • Block size: 10" x 10" • Skill level: Skilled Beginner

Original quilt pattern found on page 82 of Kimberly's book, "Clever Combo Quilts." Published by the American Quilter's Society.



Original design



Variation 1




Variation 3


## **Twister**

Quilt size: 54" x 54" • Block size: 9" x 9" • Skill level: Intermediate


Bonus quilt design by Kimberly Einmo.




Original design



Variation 2



Variation 1




Variation 3


## **North Woods**

Quilt size: 50" x 50" • Block size: 9" x 9" • Skill level: Intermediate

Bonus quilt design by Kimberly Einmo.




Original design



Variation 1



Variation 2



Variation 3